# BLONDME



## BLONDE TONING TONING ESSENTIALS

- · All shades are intermixable with one another
- Gel-crème consistency for both brush and bottle application with one mixing ratio and developer used
- Pastel Toning for blonde tone enhancement or neutralization of unwanted warm tones
- Deep Toning enriches pre-lightened darker bases or naturally blonde hair base 5-8, ideal for low lights and shadow roots

#### WHY USE A TONER?



#### IDEAL HAIR BASE FOR BLONDE TONING

	PASTEL TONING					DEEP TONING						
									eriorialistika	ajakandi interna energia Atrika di Eduka interna i	ajakosik etyön seejän s	upodrille territorio e territorio
BASE	ICE-IRISÉ	STEEL BLUE	ICE	SAND	BISCUIT	BROWN MAHOGANY	STRAWBERRY	LILAC	MILK CHOCOLATE	NOUGAT	GRANITE	DEEP CHESTNUT
10	+++	+++	++	++	++	+++		+++				
9	++	++	+	+	+	++	++	++	+++			
8	+	+				+	+	+	++	+++		
7									+	++	+++	+++
6										+	++	++
5											+	+

+ SUBTLE ++ IDEAL +++ INTENSE

#### HINTS & TIPS



- Mix the BLONDME Blonde Toning with BLONDME Premium Oil Developer 2% (7 Vol.) 1:1
- Apply in fine sections on damp, towel-dried hair using a generous quantity of product
- Rinse until water runs clear and apply suitable BLONDME Conditioner or Mask (no need to shampoo the hair again.)
- Additional heat is not recommended



Visually monitor the development of the color for up to 20 minutes.



Up to 5 min.



**Up to 10 min.**Refreshing



**Up to 20 min.**Balancing

#### EXTRA TIP

OBJECTIVE START WITH		DEVELOPMENT TIME	CONTINUE WITH	ADDITIONAL PROCESSING TIME	
NEUTRALIZATION	THE WARMEST AREAS	5-10 MIN.	THE REST OF THE HAIR	5-10 MIN.	
SHADOW ROOTS	THE ROOT AREA AND BLEND IN SOFTLY	5-10 MIN.	THE SECOND MIXTURE ON THE REST OF THE HAIR	5-10 MIN.	



Use a Bottle for quick, efficient full-head application at the backwash

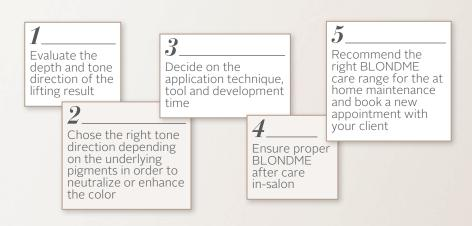


Use a Bowl/Brush for precise placements or for balancing an uneven canvas



NOTE: Make sure that the shade you use is suitable for the hair base after the lightening process.

# 5 STEPS TO AN ICONIC BLONDE SERVICE



## COUNTERACT UNWANTED WARMTH FROM THE UNDERTONE

NATURAL BASE COLOR			CONTRIBUTING PIGMENTS			
10	ULTRA BLONDE			PALE YELLOW		
9	EXTRA LIGHT BLONDE			YELLOW		
8	LIGHT BLONDE			YELLOW ORANGE		
7	MEDIUM BLONDE	all for the contract		ORANGE YELLOW		
6	DARK BLONDE	aliteral territoriale		ORANGE		
5	LIGHT BROWN	alderinia terba essente		ORANGE RED		
4	MEDIUM BROWN	eliteksiile tehan rophya		RED ORANGE		
3	DARK BROWN	elitte kalla tarkaj er tarkaj e		RED		
2	BLACK BROWN	algebraich belog engliste		DARK RED		
1	BLACK	elite elite con		DARK RED BROWN		

Together. A passion for hair.

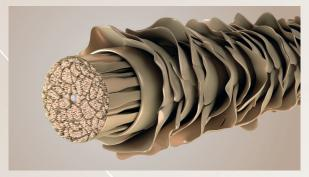
# BLONDME<sup>®</sup> WHY USE BLONDME?



Our new BLONDME Toners are formulated with Bond Enforcing Hydrolock Technology and pH provide neutral application. This formulation offers improved moisturization and minimized hair damage for optimal longevity.


Post-lightening, Pre-toning using just Shampoo and Mask

Standard Blonde Toning Service with an **Alkaline** Toner formulation



Cuticles are re-opened

Blonde Toning Service with **pH neutral BLONDME** Toner formulation



Cuticles remain unaffected

# WHEN TO USE A DEEP TONER?

CREATE OPTICAL DIMENSION ON PREVIOUSLY LIGHTENED DARK BASES







- For shadow roots and low-lights on bases 5-8
- Ideal to darken Pastel Tones
- To enrich dark/medium blonde hair
- Helps to protect the integrity of the hair

	Ideal hair base for Deep Toning				
			a promote to the expense	a proportion before a company	
Base	Milk Chocolate	Nougat	Granite	Deep Chestnut	
10					
9	+++				
8	++	+++			
7	+	++	+++	+++	
6		+	++	++	
5			+	+	
			. Subtle I	doal I I Intonco	

+ Subtle ++ Ideal +++ Intense

	Counteract unwanted warmth with Deep Toning				
8	Milk Chocolate				
7	Nougat				
6	Deep Chestnut / Granite				